Year 3


Multiplicative Fluency 1
Week 3
Numbers 15 and 16

Numbers of the week... 15 and 16!

Notes for teachers in school or at home:

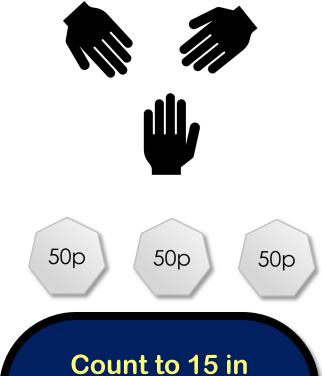
- This week is about learning the multiplication facts for 15 and 16.
- Know that 16 has 2 key facts: 2×8 and 4×4 .
- Recognise that 16 makes a square.
- Know that 15 has 1 key fact: 3 × 5
- Know division and fraction facts for each number.

Equal groups to make 15



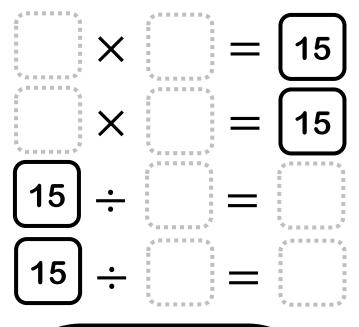
Look how these dice make 15.

Find another way to make 15 using equal dice.

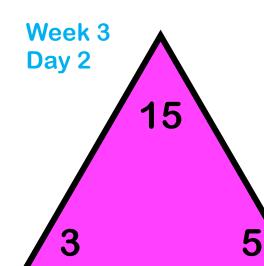


Count to 15 in fives.

Count to 150 in 50s.



Write 2 multiplication and 2 division facts for 15.



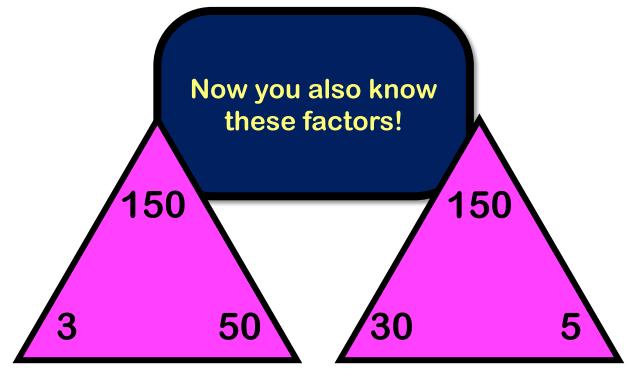
Key factors of 15

Remember this factor triangle!

$$15 = 5 \times \bigcirc$$


$$15 = 3 \times \bigcirc$$


$$15 \div 3 =$$





$$150 = 30 \times 5$$
 $150 \div 3 = 5$
 $150 \div 5 = 5$

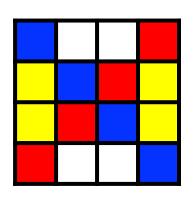
16 is a square!











Look at all these ways to colour 16.

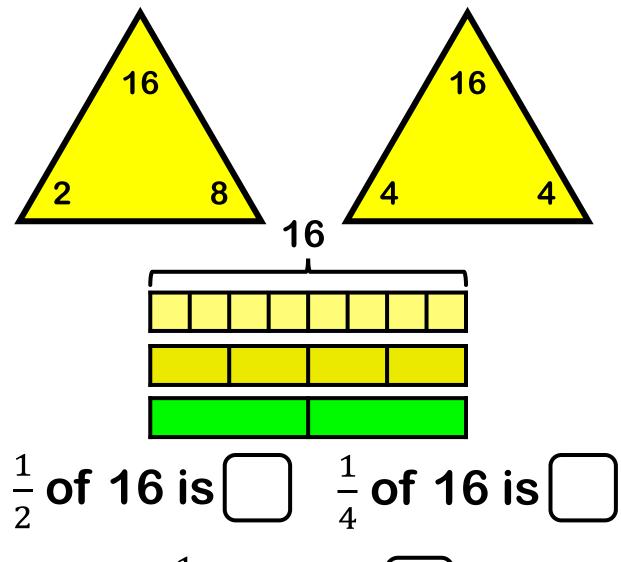
Can you see equal groups?

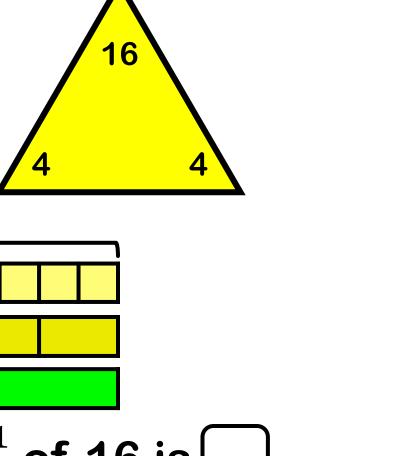
Invent your own patterns for 16.

Use colours and be inventive!

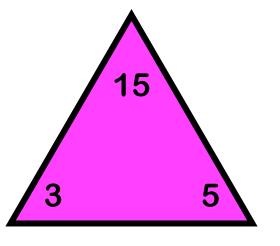


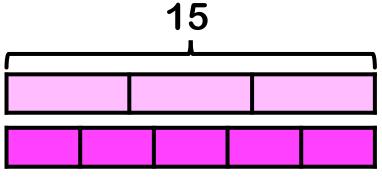
Fraction skills







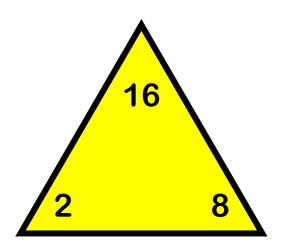


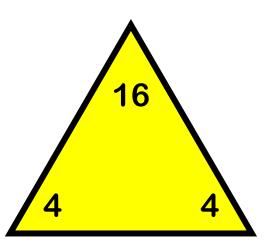


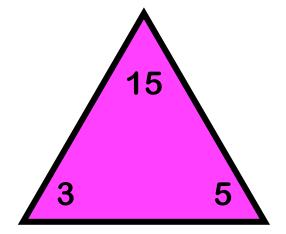
$$\frac{1}{3}$$
 of 15 is $\frac{1}{5}$ of 15 is $\frac{1}{5}$

$$\frac{1}{5}$$
 of 15 is

This week we learned...







Do you remember these from last week?

